



make-It

more project ideas available at www.clover-usa.com





table topper

This is a wonderful décor item to spark up a dull sofa or use as an overlay on a table. The yo-yo design provides lots of texture.

Bring this traditional technique into your contemporary lifestyle.

fabric requirements

Note: The layout illustration shows the fabric placement.

Color A: 2 ½ yd. Color B: 1 ¼ yd. Color C: 1 yd. Color D: ¾ yd. Color E: 1 ½ yd. Color F: ½ vd.

supply requirements

Jumbo Yo-Yo Maker Art No. 8708 Large Yo-Yo Maker Art No. 8701 Needles Quilting Thread for yo-yos

Scissors

Thread to match the fabric for sewing yo-yos together.

instructions

Make yo-yos following the instructions in the package.

Using the jumbo yo-yo maker

From Color A: make 36


Color B: make 15 Color C: make 10

Using the large yo-yo maker

From Color D: make 36

Color E: make 96

Color F: make 24



Note: You can set the yo-yo maker directly on to the fabric and cut around the disk or you can pre-cut squares. Cut 8 $\frac{1}{2}$ " squares for the jumbo yo-yo and 4 $\frac{1}{2}$ " squares for the large yo-yo, set the yo-yo disk and plate on the square, then trim to the disk.

assembly

Follow the layout illustration using thread that matches the joining yo-yos. A whip stitch centered on the yo-yos to be joined is all that's needed. No backing or batting is required.

Note: The border jumbo yo-yos were added after the body was complete.

QUICK YO-YO MAKERS

Quick Yo-Yo Makers allow you to make evenly spaced stitches to create beautiful gathers. Fold the seam allowance, rounding off to make a nicely shaped yo-yo.

Art No. 8702

"QUICK" YO YO MAKER (EXTRA SMALL)



Finished size: 3/4" approx.

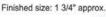
Art No. 8700

"QUICK" YO YO MAKER (SMALL)



Art No. 8701

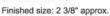
"QUICK" YO YO MAKER (LARGE)





Art No. 8703

"QUICK" YO YO MAKER (EXTRA LARGE)





Art No. 8708

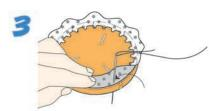
"QUICK" YO YO MAKER (JUMBO)

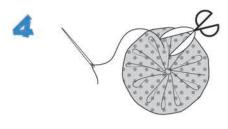














Ontario, CA 91761 U.S.A. www.clover-usa.com TOLL-FREE: (800) 233-1703 FAX: (909) 218-2161

